

Proper Measuring Techniques for Architectural Shapes

Windows & Doors

815 Smith Street Buffalo, New York 14206 T: 716-854-1600 F: 716-856-4509

Proper measuring of the window unit is critical.

Measurements provided must be of the outside dimensions of the unit.

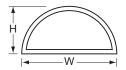
If the window unit is not a standard arch or curve, please provide a template of the unit. This can be done by using material available on the job site. House wrap is a perfect material for templating:

- a. Cut the house wrap to the size of the window, or
- Stretch the house wrap across the window and, using a pencil, create a tracing of the outside edge of the exterior side of the window.

Please Note: Orders are for bent segments only. Orders do not include straight segments.

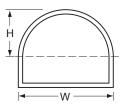
Mail the template with your order to:

Energy King Windows & Doors 815 Smith Street Buffalo, New York 14206

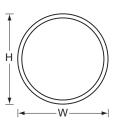


Circle Top/Half Round

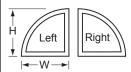
Circle Top/Half Round units have a height that is exactly half the width.



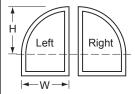
Circle Top/Half Round with Legs



Full Circle



Quarter Arch/Quarter Circle

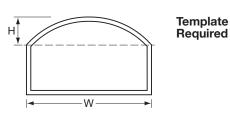


Quarter Arch/Quarter Circle with Legs

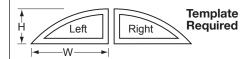


Eyebrow

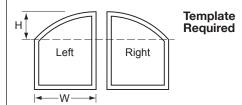
Eyebrow units have a height that is less than half the width.



Eyebrow with Extended Legs



Half Eyebrow

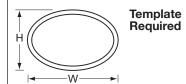


Half Eyebrow with Extended Legs

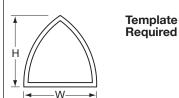


Template Required

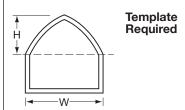
Half Ellipse



Ellipse/Oval



Cathedral



Cathedral with Extended Legs